Wastewater

9EH Series

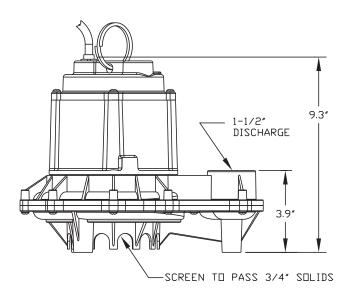


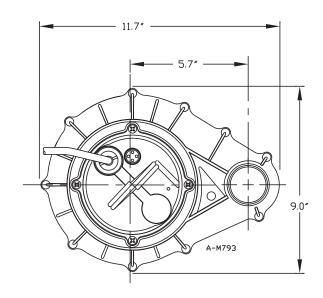
Features

- Handles liquids and solid waste materials up to 3/4" diameter
- Cast iron pump housing with protective epoxy coating for corrosion resistance
- Oil-filled motor housing for lifetime lubrication and rapid heat dissipation
- Stainless steel screws, bolts and handle and assembly
- Mechanical seals (stainless steel spring, nitrile parts, carbon and ceramic faces)
- Bearings: Upper sintered sleeve bearing and lower ball bearing
- Thermal overload protection
- Manual and automatic models
- Automatic operation has 9" to 14" "On" level and 2" to 6" "Off" level range with piggyback mechanical float switch



Engineering Data





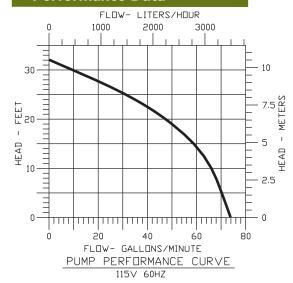
Specifications

Model	del Item Solids Size Listing HP		un	Volto	Running	Performance (GPM@Head)				Shutoff		Cord	Weight	Dimensions	
No.	No.	(dia.)	Listing	nr	Volts	Amps/Watts	5'	10'	15'	20'	Ft.	P.S.I.	Length (ft.)	(lbs.)	(L x W x H) (in.)
9EH-CIM	509330	3/4"	UL/CSA	4/10	115	13.0/1000	70	64	55	41	32	13.8	20	24	9.30 x 11.65 x 8.95
9EH-CIM	509340	3/4"	UL/CSA	4/10	230	6.5/1000	70	64	55	41	32	13.8	20	24	9.30 x 11.65 x 8.95
9EH-CIA-RFS	509350	3/4"	UL/CSA	4/10	115	13.0/1000	70	64	55	41	32	13.8	20	24	9.30 x 11.65 x 8.95
9EH-CIA-RFS	509360	3/4"	UL/CSA	4/10	230	6.5/1000	70	64	55	41	32	13.8	20	24	9.30 x 11.65 x 8.95

Continuous Duty Rated — "Little Giant Wastewater pumps are rated continuous duty as long as they are run within the published ratings for these pumps."

Construction							
Motor Housing	Epoxy-coated cast iron						
Impeller Material	Polycarbonate						
Impeller Type	Closed vane						
Volute	ABS						
Power Cord	SJTW-A						
Mechanical Shaft Seal	Nitrile with carbon and ceramic faces						
Fasteners	Stainless steel						
Shaft	Stainless steel						
Bearings	Upper sleeve and lower ball bearings						

Performance Data



P.O. Box 12010 Oklahoma City, OK 73157-2010 Phone: 1.800.701.7894 Fax: 1.800.678.7867

www.LittleGiantPump.com





